European ITS Framework Architecture and its application for Co-operative Systems



Peter Jesty & Richard Bossom - FRAME Team Jan Willem Tierolf - FRAME Forum © European Commission

Consequences of Integration for Co-operative Systems

- Integrated system (and large) - Whole > sum of the parts
- Many stakeholders that need to co-operate
 - Vehicle Owners/Drivers
 - Road Operators
 - Operators of Other Transport Modes
 - Regulatory/Enforcement Authorities etc.
- Varying commercial interests - Public services, commercial services
- Multi-disciplinary activities – e.g. Software, Hardware, Traffic Engineering
- Multiple manufacturers / technologies - To build integrated systems

Joint eSafety/Prime Workshop, Budapest - 4-5 September 2006

THE RAN

Communication between Parties

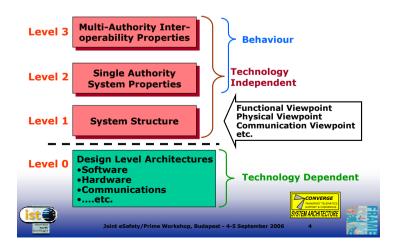
- Need a way of describing integrated ITS
 - To identify business opportunities
 - For planning deployments
 - To identify technical solutions
 - To highlight critical parts
 - Simple : that everyone can understand

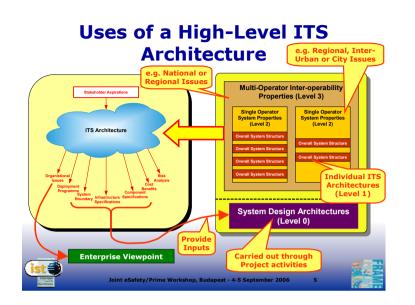


iste



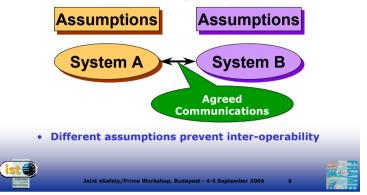
Levels of Thinking






Partial System Integration

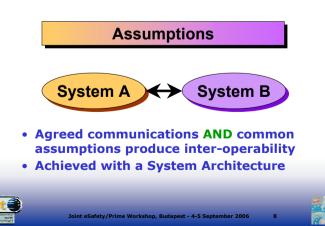
Many people think that you only need good communications to integrate systems



Agreed Communications BUT Different Assumptions/Beliefs



Consistent System Integration



Impact on Development Costs 10:100:1000 Rule

Cost (MEuro)

- Cost of fixing problems in System development increases exponentially with time
- System Architectures can expose these problems early in the development cycle
- Early fixing costs less - "70% of faults found
 - after unit testing are requirements errors"

used here



1 A System System Requirements System System Development Installation **System Architectures**

- 4-5 September 2006

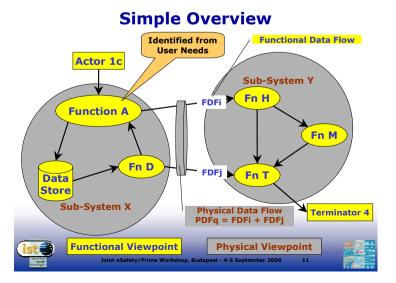
∢

System

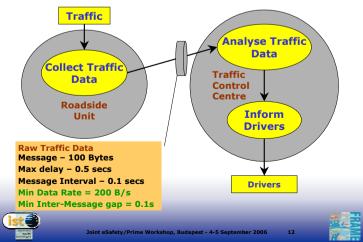
Operation

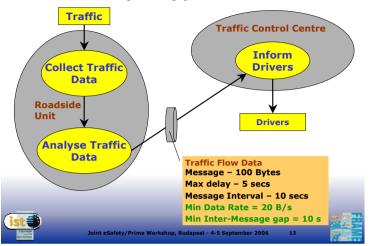
What is a High-Level ITS **Architecture?**

• Top-level framework • Strategic plan for designs - "What is needed" NOT - "How is it to be implemented" Technology independent Top-level assumptions - Minimum necessarv NOT Maximum Possible Joint eSafety/Prime Workshop, Budapest - 4-5 September 2006 10



Example Application 1a





Example Application 1b

Example Application 2

Intersection Safety:

 Projects will produce demonstrations
 Provide "proof of concept"

 The next step will be:

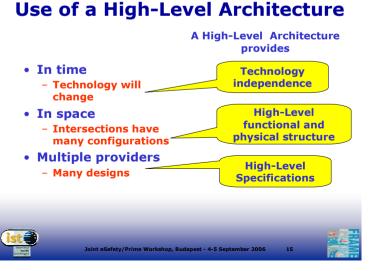
 Deployment throughout European Union

 In time
 In space
 By many providers



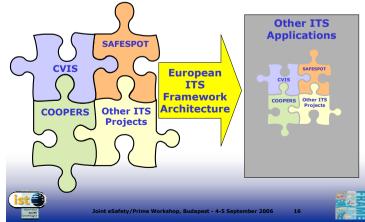
14

les of a lligh Lovel Architecture



Additional Benefit to Co-operative System IPs and STREPS

Joint eSafety/Prime Workshop, Budapest - 4-5 September 2006



Why use the European ITS Framework Architecture?

- Cost
 - Many similarities between nation states • Especially for cross-border services
 - Estimate that Framework Architecture has 80%
 - Work does not have to be repeated
- Compatibility and Communication
 - A common approach
 - A common planning "language"
- Knowledge Pool
 - Increasing body of experience available
 - e.g. from the FRAME Forum Team

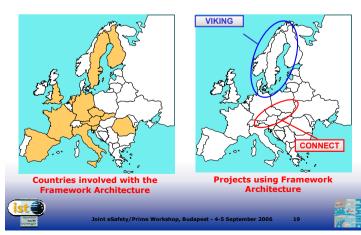


FRAME –Activities being funded by the FRAME Forum

- Maintenance of
 - the European ITS Framework Architecture
 - Version 3 \rightarrow Version 3.1
 - Maintenance of the Selection Tool
 - Version 1.1.5 \rightarrow Version 1.1.6
- Review of current ITS Architectures
 - Europe and rest of the world
- Update FRAME Web Site
- Direct support for members
- Open User Forum 15? November 2006



European ITS Framework Architecture in Europe



Thank you for listening



