Secure Vehicle Communication





Threats and Security Requirements for VANETs

Frank Kargl frank.kargl@uni-ulm.de

Institute of Media Informatics
Ulm University

C2C-CC Sec. Workshop – 16.11.2006





SEVECOM WP1:

- Identification of threats against the communication system, transferred data, and the vehicle itself
- Identification of necessary security requirements

But

- How to analyze security of a not well standardized and not perfectly well understood application domain?
 - How to analyze threats and attacks if protocols are not specified yet?
 - How to find out, what security mechanisms are necessary?



Simple Use Cases Approach



- Selection based only on intuition/experience
 - Might miss important scenarios/aspects
 - Might have multiple use cases that are too similar to be relevant
- Open questions
 - On what detail level should a use case describe a scenario?
 - Application
 - Protocol
 - Attacks
 - Countermeasures
- Idea: choose an approach where the creation and selection of use cases is embedded into a structured process



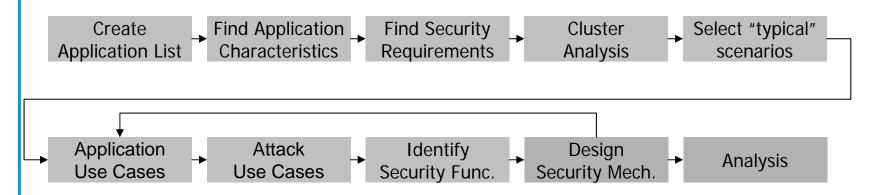
Problems with existing approaches **SEVECOM**

- Typical approaches (CC, CMU Octave, ...)
 need a solid understanding of the system to
 be analyzed
 - → First need to analyze the properties of the applications in question, before we are able to address security requirements and threats
- Too many potential applications (> 50) to analyze them all in details
 - → Need to select representative applications for detailed analysis



SEVECOM Req. Eng. Process





- Create Application List
- 2. App. Characteristics
- Security Requirements
- Cluster Analysis
- Select Scenarios

- 6. Application Use Cases
- Attack Use Cases
- 8. Identify Sec. Functions
- Design Sec. Mech.
- 10. Analysis



Applications

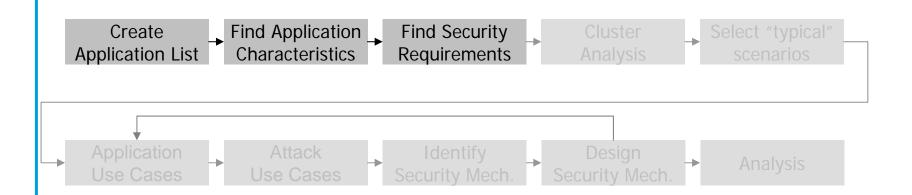


- Collected a list of >50 different VC applications
 - Safety-/Non-Safety Applications
 - Different categories like
 - Authority assistance
 - Traffic assistance
 - Accident assistance
 - **.** . . .
- General Application Characteristics, e.g.
 - Safety Application
 - C2C vs. C2I
 - Addressing (Unicast, Broadcast, Geocast)
 - Single-Hop vs. Multi-Hop
- Made an "educated guess" on what the applications will look like



Step 3: Security Requirements





- Authentication
 - Entity authentication
 - Geoauthentication (authenticate location of node)
 - Attribute Authentication (e.g. IS_CAR property)
- No Authorization
 - Implicit step after Authentication
- Integrity
- Confidentiality

- Privacy
 - ID privacy
 - Location privacy
 - ... with governmental access
- Non-repudiation / Liability issues
- Availability
- Access-Control
- Auditability

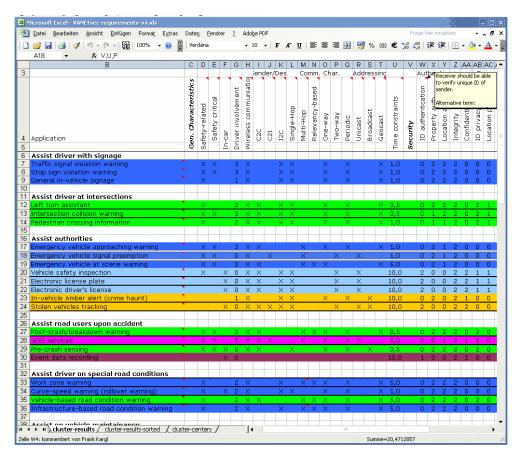


Selection of Application



 Identified 8 different clusters with relatively homogenous characteristics using statistical

cluster-analysis





Selection of Application



- Identified 8 different clusters with relatively homogenous characteristics using statistical clusteranalysis
- Selected 10 different applications as representatives for clusters
 - SOS Services
 - Stolen Vehicles Tracking
 - Map Download/update
 - Intersection Collision Warning
 - Vehicle-based Road Condition Warning
 - Electronic License Plate
 - Road Surface Conditions to Traffic Operation Centre
 - Software Update/Flashing
 - Emergency Vehicle Signal Preemption
 - Work Zone Warning
- Analysis showed that these match the C2C-CC application list very well





Application use case

Use Case	Vehicle-based road condition warning							
Creator	Frank Kargl, UULM							
Goal in Context	Vehicles that detect hazardous road conditions send warnings to other approaching vehicles, so that their drivers can adapt their behaviour accordingly.							
Scope & Level	Application use case							
Preconditions	None							
Success End Condition	Drivers receive warnings before reaching hazardous road segments							
Failed End Condition	System fails to warn drivers							
Involved components	Sensors for detection of hazardous road conditions, e.g.							
(Any logical components,	- ABS, ASR, or ESP/VSC sensors can detect slippery or icy roads							
both hardware and software that are involved in	- rain sensors that are used for starting the wipers can detect wet roads							
application implementation)	On-board processing and wireless communication units							
Trigger	Sensors detecting potential hazardous road conditions							
Operation description (Complete textual description of application operation)	Sensors constantly monitor road conditions and create a risk-estimation for multiple classes of hazards (e.g. slippery road, wet road, strong wind,). When at least one of these parameters exceeds a given threshold, the car starts emitting geocast messages that are sent to all nearby road segments which lead to this position. The messages contain the risk-estimations for all hazard-classes.							
	Vehicles receiving such a message will forward the message according to the general geocast-/relevancy-based-forwarding strategy.							
	Vehicles receiving such a message will additionally issue a optical/acoustical warning to the driver.							
	Options:							
	- The warning might be modulated according to the estimated strength of the hazard contained in the message.							
	- Vehicles may apply consistency checks with own sensors or messages received from							

No relation			Safety relevant X			Safety critical					
	_				001			100			
	C										
X		Tw	o-way	o-way Single-Hop				Multi-Hop	Χ		
		Broa	adcast	dcast Geocast X				Relevancy	Χ		
Timing constraints				5s			Periodic messages				
	C2 X	C2C X	C2C X X Tw Broa	C2C X	C2C X X X X Two-way Broadcast	C2C X C2I X Two-way Single Broadcast Ge	C2C X C2I X Two-way Single-Hop Broadcast Geocast	C2C X C2I X Two-way Single-Hop Broadcast Geocast X	C2C X C2I I2C X Two-way Single-Hop Multi-Hop Broadcast Geocast X Relevancy		



ID privacy
Location privacy
Jurisdict. Access
Availability

Access control

Auditability

0



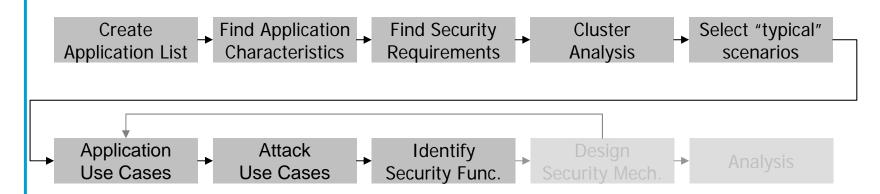
Attack Use Cases



1										
Use Case	Forging of Warning Messages									
Related appl. use case	Vehicle-based road condition warning									
Creator	Frank Kargl, UULM									
Primary Attack Goal	DoS	Χ	Inform. Theft		Intrusion		Tampering			
Used Techniques	Masquer.		Eavesdrop.		Auth. Violation		Loss/Modific.			
	Repudiat.		Forgery	Χ	Sabotage					
Goal in Context (Textual description of attackers goal/motivation)	Issue false warnings so that drivers get irritated and may go slower than necessary. Due to hard breaking, rear-end collisions may occur.									
Attacked components (Any logical components, either hardware, software, or user, that are targeted by this attack)	Wireless communication									
Pre-requirements for attack	Wireless communication equipment, capable of creating and sending forged messages									
Attack description (Complete textual description of attack operation)	Attacker places itself near the target area and emits forged messages warning e.g. because of slippery or icy road conditions. The destination area for the geocast may be selected based on topographic features or simply set to a maximum area so that as many cars as possible will be affected. Messages will be automatically distributed in the destination region and drivers will receive warning messages, to whom they are supposed to react accordingly.									
Attack success factors (Reasons why attack may succeed)	Drivers will recognize the warning and slow down.									
Attack failure factors (Reasons why attack may fail)	If there are no cars in the one-hop neighbourhood to distribute the messages, the attack fails. Drivers might simply ignore the warnings.									
Effects of attack (regarding driver and road traffic)	The attack will cause the drivers to slow down, causing traffic jams or in worst case rear-end collisions.									
Severity	low	Χ	medium		high		fatal			







Find a list of 23 (abstract) security functions that are suited to address the found attacks





- Identification & Authentication Concepts
 - Identification
 - Authentication of sender
 - Authentication of receiver
 - Attribute authentication
 - Authentication of intermediate nodes
- Privacy Concepts
 - Resolvable anonymity
 - Total anonymity
 - Location obfuscation





- Integrity Concepts
 - Integrity protection
 - Encryption
 - Detection of protocol violation
 - Consistency/context checking
 - Attestation of sensor data
 - Location verification
 - Tamper-resistant communication system
 - DRM
 - Replay protection
 - Jamming protection





- Access Control/Authorization Concepts
 - Access control
 - Closed user groups
 - Firewall/Checkpoint
 - Sandbox
 - Filtering (e.g. at intermediate nodes)



Ongoing and Future Work



- Ongoing work
 - Select/design suitable mechamisms like
 - Authentication protocols
 - CAs/TTPs for VANETs
 - Revocation mechanisms
 - Privacy mechanisms
 - **.**..
 - Do not engineer one solution per scenario
 - Modular architecture (see second talk)



Security Baseline



Problems

- Will fancy academic mechanisms be accepted by industry?
- Will every of our assumptions be fulfilled by realworld system?
- Probably NOT!
- SEVECOM answer
 - Identify a baseline system based on established security concepts as a "recommended minimum"
 - Additionally, advanced mechanisms will augment the baseline system
 - Design a modular system where components can deliver (reduced) security also when some assumptions are not fulfilled (e.g. no PKI)



Conclusion



- Structured process that allows to
 - analyze characteristics of applications in a not completely specified domain
 - select representative applications to focus on details
 - find attacks and countermeasures
- By that process, SEVECOM has analyzed 55 different applications, selected 10 representative applications, modeled 22 different attacks and identified 23 required security mechanisms for Secure Vehicle
 Communication
- Find full details in SEVECOM Deliverable 1.1
- Baseline system and modular approach copes with real-world problems